

2024 Fair & Show Entry Training

MARYLAND DEPARTMENT OF AGRICULTURE — ANIMAL HEALTH

Objectives

- 1. Understand the MDA AH Fair and Show Requirements.
- 2. Understand what to look for on CVIs, Coggins, Self-Certifications, and other official documents.
- 3. Recognize signs of contagious and infectious diseases of concern in show animals.
- 4. Develop a thorough and efficient fair check-in procedure.
- 5. Recognize when an animal or exhibitor should be rejected and know the best practices for rejection.
- 6. Know which MDA AH forms are required for fairs and shows and how to use them.

Fair and Show Requirements

POULTRY

IDENTIFICATION = Numbered Leg or Wing Band

PAPERWORK = Poultry Exhibitor Self Certification; Official testing documents (Avian Influenza & Salmonella Pullorum Typhoid) with poultry premise number included



TESTING:

1. Avian Influenza (AI) –

- Maryland 15 birds (or whole flock if < 15 birds) within 30 days
- Out of State 30 birds (whole flock if < 30 birds)
 within 21 days
- <u>OR</u> come from NPIP U.S. H5/H7 Avian Influenza Clean Flock

2. Salmonella Pullorum Typhoid (PT) –

 test negative within 90 days of event or come from NPIP U.S. Pullorum-Typhoid Clean Flock

excludes doves, pigeons, wild birds, waterfowl

^{*}excludes pigeons and doves*

CATTLE

IDENTIFICATION = Official RFID 840 Tag

PAPERWORK =

- CVI (Certificate of Veterinary Inspection)
- Livestock Exhibitor Self-Certification



TESTING:

- Maryland cattle = None
- If coming from a Non-Bovine Brucellosis Class-Free State, Region, or Zone = under 24 months old and brucellosis vaccinated OR test negative within 30 days of entry
- If coming from a Modified Accredited Advanced (or lower) Tuberculosis Free Area or State = over 6 months of age must be tested negative within 60 days or complete herd test in last 12 months

VACCINATION:

- Bovine Respiratory Disease Complex vaccine **REQUIRED** for Maryland cattle
- Leptosporosis vaccine recommended

SWINE

IDENTIFICATION = Official RFID 840 Tag

PAPERWORK =

- CVI (Certificate of Veterinary Inspection)
- Livestock Exhibitor Self-Certification



TESTING:

- Maryland swine = NONE
- Out-of-state swine =
 - <u>Brucellosis</u> > 6 months of age, negative test within 30 days of entry or originate directly from a validated Brucellosis-free herd <u>or state</u> (barrows exempt)
 - <u>Pseudorabies</u> > 6 months of age, negative test within 30 days of entry or originate directly from a Qualified Pseudorabies Negative herd <u>or Stage 4 or 5</u> Pseudorabies Free State

VACCINATION:

Leptosporosis vaccination recommended

SHEEP

"Official"

IDENTIFICATION=

- USDA Scrapie Tag
- Registration tattoo with breed registration papers
- Microchip (with reader)
- Official RFID Tag

PAPERWORK=

- CVI (Certificate of Veterinary Inspection)
- Livestock Exhibitor Self-Certification

TESTING=

None


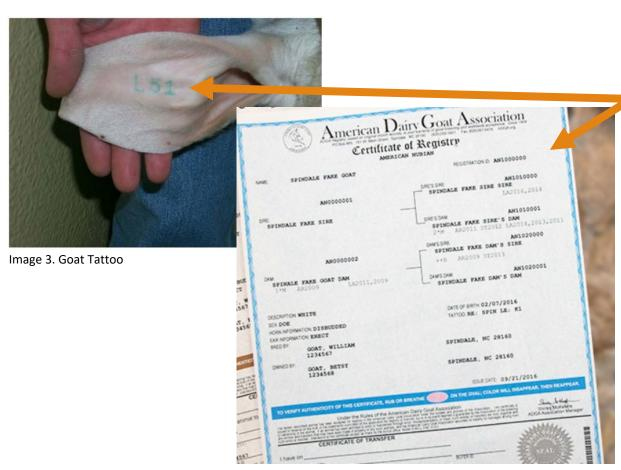


Image 1. Sheep Registration Form



Image 2. Sheep Tattoo

GOATS





- USDA Scrapie Tag
- Registration tattoo with breed registration papers

"Official"

- Microchip (with reader)
- Official 840 RFID Tag

PAPERWORK=

- CVI (Certificate of Veterinary Inspection
- Livestock Exhibitor Self-Certification

TESTING=

- Maryland = NONE
- If coming from a Modified Accredited Advanced (or lower) Tuberculosis Free Area or State = over 6 months of age must be tested negative within 60 days or complete herd test in last 12 months

Image 4. Goat Registration Form

CAMELIDS

IDENTIFICATION=

- Official ID (metal ear tag)
- Microchip (with reader)

PAPERWORK=

- CVI (Certificate of Veterinary Inspection)
- Livestock Exhibitor Self-Certification

TESTING=

- Maryland = None
- If coming from a Modified Accredited Advanced (or lower) Tuberculosis Free Area or State = over 6 months of age must be tested negative within 60 days or complete herd test in last 12 months



Image 5. Metal Ear Tag

Official = will have US seal

RABBITS

IDENTIFICATION =

- Tag
- Tattoo
- Microchip (with reader)

PAPERWORK =

- Rabbit Exhibitor Self-Certification
- *NO CVI REQUIRED*



Image 6. Rabbit Tattoo

EQUINE

IDENTIFICATION

- Coggins with drawing or
- Tattoo or brand with bro
- Microchip

PAPERWORK

- CVI (Certificate of Veter
- Equine Exhibitor Self-Ce event
- Coggins (see below)

TESTING

 Equine Infectious Anem age and older, must be

| See reverse for more OMB inform | nation. | | | FORM APPROVED - OMB NUMB | BER 0579 - 0127 |
|--|--|--------------------|---|-------------------------------------|------------------------|
| EQUINE INFECTIOU | ARTMENT OF AGRICULTURE ANT HEALTH INSPECTION SERVICE IS ANEMIA LABORATOR | RY TEST | SERIAL NO. | ACCESSION NUMBER | 2. DATE BLOOD DRAWN |
| | Memorandum 555.8) | | | | |
| Forms Without Adequat | e Descriptions Of The H N | umbers Will I | nplete Addresses incli Not Be Processed. | uding Zip Codes, Counties | s, and Telephone |
| . REASON FOR TESTING | | First Test | | S OR STABLE/MARKET (Please p | rint or type) |
| Market Change of Ov | | Export | | | |
| . GEOGRAPHIC INFORMATION SYSTEMS (GIS) (ddmmvvvv) | 5. VETERINARY LICENSE OR ACCREDITATION NO. | 6. TEST TYPE | | | 0 |
| | | ☐ AGID | Tel No. | Zip Code County | <u>)</u> |
| . NAME AND ADDRESS OF OWNE | R (Please print or type) | | | S OF VETERINARIAN (Ple | |
| | 10 K 00000 K 0000 C 00 K 10 K | | | | |
| | | | | | |
| | Zip Code | | | | |
| el No. | County | | Tel No. | | |
| I certify the sn | CERTIFICATIO ecimen submitted with this Fo | | LY ACCREDITED VETER | ow on the indicated | |
| 0. SIGNATURE OF FEDERALLY ACCR | | m nas arami o | 11. TYPE OR PRI | E Janearou e | 12. SIGNATURE DATE |
| | | | | | |
| 40000040040040040 | | CATION OF OV | | | |
| | have examined this form and | , to the best of m | | s form is correct and compl | |
| 3. SIGNATURE OF OWNER OR OWNER | O MOENT | | PE OR PA | TURE | 15. SIGNATURE DATE |
| 16. 17. 18. | 19, | | | | 23. 24. M - Male |
| Tube Official No. Tag No. Tattoo/Brand | Name of Horse | | C Bro | Electronic A | GOB Sex F-Female |
| | | | | | G - Geldin |
| | | | | Y | 50,500,600,000 |
| A | SHOW AT TO GNIFIC | MARKIN | HORLS, BRAND | OS, AND SCARS | 1 |
| | | | | | |
| | | | | 10 | /\ |
| | | 7.1 | ~~ | _ / | |
| | | 1 | A | | |
| Y | | 6 | ₫. | // | Y |
| | | Γ, | 1) | k _ | 1 |
| 7/- | | 6) | | 1 | |
| | 1 15 | <i>y</i> . | y 5 | 1// 1/ | / |
| | 1/11 | 6 | 0) 11 | $\Lambda I = I \Lambda$ | 14 |
| 1111 3 | 111/1 | 3 | J 41 | (11 | 1 |
| . 11) | 11 11/ | 3 | 3 (| 3 (() | (1 |
| 1302 | 64,15 | | A | 2 4 | 4 |
| J | - 0 | | | | |
| | | | 3 - Fetlock, 4 - Knee, 5 - Hock | | |
| 25. HEAD | NAR | RATIVE DESCR | RIPTION AND REMARKS | 100 | |
| S. HEAU | | | 26. OTHER MARKS AND BRAN | ius . | |
| 27. LEFT FORELIMB | | | 28. RIGHT FORELIMB | | |
| | | | | | |
| 9. LEFT HINDLIMB | | | 30. RIGHT HINDLIMB | | |
| | | | | | |
| 1. LABORATORY NAME/CITY/STATE | 32. DATE RI | | TORY USE ONLY 33. DATE REPORTED OUT | 34. TEST RESULTS | |
| II. LABORATORY NAME/CITY/STATE | 32. DATE RI | ECEIVED | 33. DATE REPORTED OUT | 34. TEST RESULTS Negative Positive | □ AGID □ ELISA |
| | 36. SIGNAT | URE OF TECHNICIA | N . | 35. REMARKS | MOID ELISA |
| | | | | | |
| | | | | | |
| | | | | , | |
| Falsification of this form or k | nowingly using a falsified fo | orm is a crimina | offense and may result or both (U.S.C. Section 1 | in a fine of not more than \$10 | ,000 or imprisonme |

| | FC | RM SER EIA- | IAL NUMBER | | | > (| aVL |
|--------------------------|--------------------------|---|--|------------------------|--|------------------------|--|
| ORATORY TEST | | | | | DESCRIPTION OF THE PARTY OF THE | ATT THE REAL PROPERTY. | |
| | 2, DATE BL 2020-10-01 | OOD DRAWN | 3, TEST REQUESTED AGID | BY VET | 4. REASON FOR Annual | TESTING | |
| NE: RANCH / FARM / | STABLE/ | 7. NAME & A | DDRESS OF OWNER | 8. NAME | & ADDRESS OF VET | ERINARIAN | S. S |
| ES OF EQUINE | | 167 | | VETERIN | ARIAN NATIONAL A | CCREDITATION N | UMBER |
| DITED VETERINARIA | AN | | | | | | |
| d veterinarian, autho | rized, in the s | tate where the | sample was obtained, by | me, from the | animal described belo | w. | 1 |
| D VETERINARIAN | 6 | | G. | | 6 | | 6 |
| | | | | | | | |
| | | | | SALES OF STREET | | | |
| | 10. FREEZI | E BRAND | 11. REGISTERED NAM | ME. | 12. COLOR / COA | AT OR HAIR COLO | R(S) |
| | | | | | I . | | Maria de la companya |
| | 14. AGE OF | RDOB | 15. GENDER | | 16, MICROCHIP, NUMBER | BREED, OR REGI | STRATION |
| | 1 | | | | | 100 | - ~ |
| | | | | | 11 | | |
| | 77 | | OTHER MARKS AND | BRANDS: | 7 | | 1 |
| | 0 | | 18. NECK AND BODY | | <u> </u> | | - 6 |
| | | | 20. RIGHT FORELIME | | | | OVE - Colo |
| | - 100 | | 22. RIGHT HINDLIMB | dietala | | | |
| | | CONTRACTOR OF THE PARTY OF THE | A CONTRACTOR OF THE PARTY OF TH | NAME OF TAXABLE PARTY. | | avavere. | |
| VACCINATI | ION DATE | PRODUCT | SERIAL NUMBER | EXPIRA | TION DATE | ADMINISTERED | BY |
| | | | | | | | STATE AND |
| 24, DATE S 2020-10-06 | AMRLE REC | | ATE RESULTS PRTED 10-08 | 26. OFF Negative | ICIAL RESULT | 27. TEST TYPE AGID | USED N |
| 28, LABOR | ATORY REM | ARKS | | | | | |
| A TECHNICIAN | | SMARK | 30. INTERIM RESULT | REFERRED | FOR CONFIRMATI | ON | |
| | | | 1 | | 1 | | 0 |
| eterinary Services Ma | arch 2020, G | VL. | (2) | | (2) | | (3) |

ggins Example 2

Image 7. Coggins Example 1

Paperwork Inspection

Types of Paperwork

- 1. CVI (Certificate of Veterinary Inspection)
- In state = 120 days
- Out of state = 30 days
- 2. Self-Certification Forms
 - Signed within 24 hours for each fair/show
- 3. Coggins/Equine Infectious Anemia Test Form
- Within 1 year
- 4. Breed registration papers
- Vary greatly by breed check ID and animal description

MD Department of Agriculture Animal Health Program

50 Harry S. Truman Parkway



CERTIFICATE OF VETERINARY INSPECTION

| 18 | 2 | VVVVVV | / |
|----|----|--------|---|
| W. | 21 | XXXXXX | ^ |

| Annapolis, MD 21401 | | 15 | A COP | Y MUST | BE SUBM | TTED T | TO MDA W | ITHIN | 7 DAYS OF | ISSUANO | Œ | Permit # | | | |
|---|--|---------------|--|-------------|---------------------|--------------------------|----------------------------------|---|--|----------------------------------|-------------------------------------|------------------------------------|--|------------------------------------|------------------|
| p: 410-841-5810 f: 410- | 841-5999 GRICUS | CAICULUS | | | | | | | | Page | 7 | of | | | |
| Species: Interstate Valid for 30 Da (30 days from inspection date) | | | | | | Sale Valid for 30 Days | | | *Prior authorization is required from the State Veterinarian before use of Other* | | i from | | | | |
| D Poulter D Curino | | | f Animal: 2. Phone: No. | | | | | Purchaser/Name of Show/Consignee (Destination of Animal): Name: Phone: Address: | | | | | | | |
| 7 | Premise ID | #: | | | | | | | Premise ID | #: | | | | | |
| Complete Consignor Maili | ng Address (If different th | an Box 1): | | | | Consig | nee Mailing | Address | (If different | | | | | | |
| Official Identification (Complete Ear Tag | Other Identification | | | | | | Tubercul | osis Test | | Vaccination. Treatment | | Equine | | Othe Vaccination, Ies | |
| (Complete Ear Tag Information REQUIRED) | (Registered Name or Number, Tattoo, Microchip | Breed | Sex | Age | Descriptive and Mar | | Date | Result | Type/ Result | Date | EIA Test Date Result | Lab/ Access# | Temp | Type/ Result | Date |
| EXAMPLE - 51VVG1234 | B08 | Angus | F | 10 mos. | Blac | k | 12/22/15 | Neg | N/A | | N/A | | | 1BR, BSV, P13 | 12/19/15 |
| 1. | | | | | | | | | | | | | | | |
| 2. | | 1 | | | | | | | | | | | | | |
| 3. | | 1 | | | 1 | | | | | , | | | | | |
| 4. | | 1 | | <u> </u> | | | | 1 | | | | | T | | |
| 5. | | 1 | | | | | | | | | | | 1 | | |
| 6. | | 1 | | | 1 | | | 1 | | | | | 1 | | - |
| 7. | | 1 | | 1 | | | | 1 | + | | | | _ | | |
| 8. | | 1 | | | | | | 1 | + | | | | | 1 | |
| Veterinarian Certification: I ce where noted). The vaccination made or implied. Both dates of | is and results of the test are in | dicated on th | rian, that the certificate | e above ani | mals have been | en inspect ledge, the | ted by me and e animals liste | I that they ed on the o | are not showi certificate mee | ng signs of ir t the state of | nfectious, conta destination and | gious and/or co federal interst | ommunicab ate requirer | le diseases, (ex nents, No warr | ceept anty is |
| Signature of Issuing Vet: | | | | | | | | | | | | Inspection: | | | |
| Printed Name of Issuing Vet: | | | | | | Nat'l Ac | cereditation N | 0. | | | Date of | ssuance: | | | |
| Address of Issuing Vet: | | | | | | | | - 5000 de la <u>199</u> 200 de | | | | | | | |
| Phone Number | | | | | | | | | animals in thi | s shipment a | re those certific | d to and listed | on this cert | meate. | |
| Phone Number: | Ub. (if not involve Mark | | | | | (OPTIO | Agent Signat | m.e: | | | | | | | |
| Test or Vaccination Completes | a by (it not issuing vet): | | - | | | COLLO | IN/AL.) | | | | | | | | |

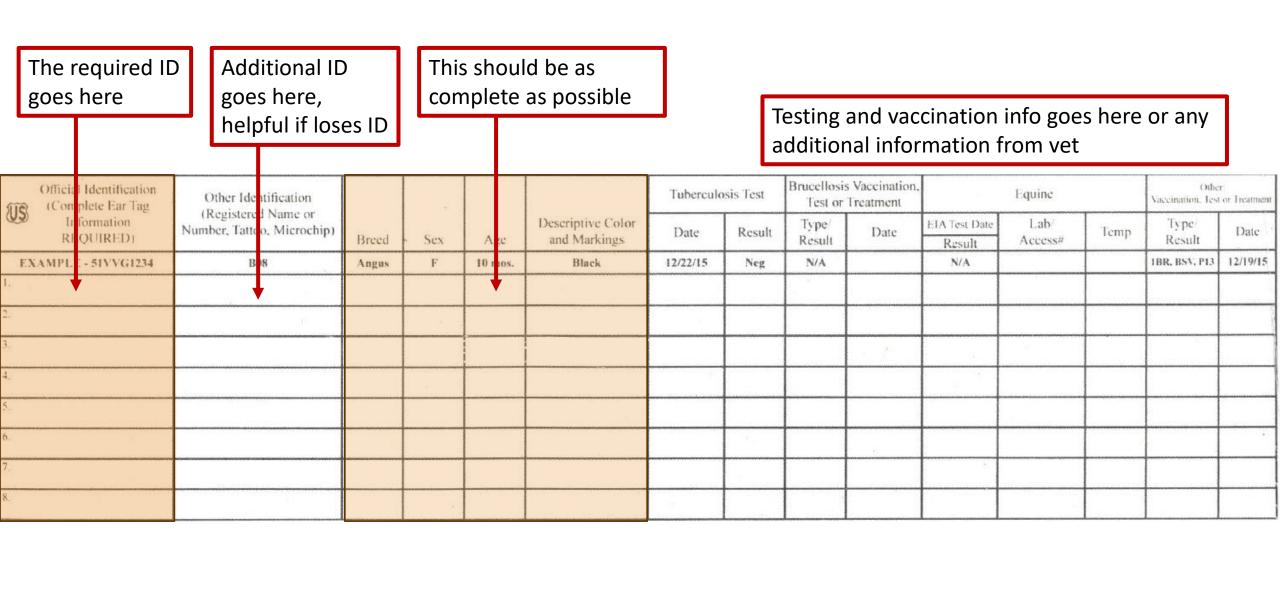
FAILURE TO COMPLETE THIS DOCUMENT AND COMPLY WITH ALL APPLICABLE REQUIREMENTS ARE SUBJECT TO ADMINISTRATIVE FINES UP TO \$10,000. (Agriculture Article §3-116 and §3-118)

Only one species per paper

Only one box is checked CVI's from other states look different but contain the same information

Should put the first show they are going to – show name DOES NOT have to match the current show as long as within 120 days

| Species: Cattle Canine | (30 days from inspection date) | (120 days after inspection date) Date of first Exhibition | iys | Sale Valid for 30 Days Prior authorization is required the State Veterinarian before use o | | | |
|---|--|--|--------------|---|---------------------------------------|--|--|
| □ Sheep □ Horses □ Goats □ Feline □ Poultry □ Swine □ Other | 1. Location of Animal: Name: Address: Premise ID #: | Phone: | Nam Addr | 3 | gnee (Destination of Animal): Phone: | | |
| Complete Consignor Mailing Address | | Consignee Mailing Ado | lress (If di | ifferent than Box 2): | | | |



Make sure it is signed and the vet information is complete

Date within 120 days for in state and 30 days for out of state

| rinted Name of Issuing Vet: Address of Issuing Vet: | Nat*I Accreditation No. | Date of Inspection: Date of Issuance: |
|---|--|--|
| | Owner/Agent Statement: The animals in this shipment are th | ose certified to and listed on this certificate. |
| thone Number: | Owner/Agent Signature: | |
| est or Vaccination Completed by (if not issuing Vet): | (OPTIONAL) | |

Equine Infectious Anemia (EIA) aka Coggins

| | rmation. | | | | FORM APPROVED - OMB NUM | DETT OUTS OFF |
|---|--|----------------------|------------------|--|--|---|
| EQUINE INFECTIO | PARTMENT OF AGR LANT HEALTH INSP US ANEMIA L S Memorandum 5 | ABORATOR | / TEST | SERIAL NO. | 1. ACCESSION NUMBER | 2. DATE BLOOD DRAWN |
| | | ns Of The Ho | | | ding Zip Codes, Counties | s, and Telephone |
| | | | | ot Be Processed. | | |
| . REASON FOR TESTING | | 1000 mm 1000 | irst Test | 7. NAME AND ADDRESS | OR STABLE/MARKET (Please p | rint or type) |
| Market Change of Co. GEOGRAPHIC INFORMATION | 5. VETERINARY | | 6. TEST TYPE | | | |
| SYSTEMS (GIS) (ddmmvvvv) | OR ACCRED | TATION NO. | AGID | | Zip Code | X |
| | | | ☐ ELISA | Tel No. | County | <u>")) </u> |
| B. NAME AND ADDRESS OF OWN | IFR /Please print r | or fune) | ссюл | 9. NAME AND ADDRESS | | |
| . TO THE PART ADDITION OF THE | ier (r iedee piini e | ,,,,,,, | | o. Hame and aborted | OF VETERIAL IN IT | |
| | | | | | | |
| | Zip | Code | | | | |
| Cel No. | Co | unty | | Tel No. | | |
| | С | ERTIFICATION | OF FEDERALL | Y ACCREDITED VETERI | VARIAN | |
| I certify the s | | | | ne from the horse de | 'ow on the indicated. | |
| 10. SIGNATURE OF FEDERALLY ACC | REDITED VETERINA | RIAN | | 11. TYPE OR PRI | | 12. SIGNATURE DATE |
| | | | | | | |
| 14000 Marinian | | | ATION OF OWN | | And the same of th | SECONO. |
| | | d this form and, f | o the best of my | | form is correct and comp | |
| 3. SIGNATURE OF OWNER OR OWN | EK 5 AGENT | | | PE OR PA | URE * | 15. SIGNATURE DATE |
| 16. 17. 18 | | 100 | | | 22. | 23. 24 M - Male |
| Tube Official | | 19, Name of Horse | | C Bro | Electronic A | ge or Cau E Famela |
| No. Tag No. Tattoo/Brand | | | | | 1.D. No. I | G - Golding |
| | | | | | | N - Neuter |
| | SHOW A | CIGNIFIC | MARKIN | HORLS, BRANDS | AND SCARS | |
| 1/8 | GHOW | 3,111 | - Sudding | TOTAL OF BITCHING | , AND COANC | 18 |
| /= | | | | A | | |
| | | | | | | |
| | | | کرار ا | | _ / | |
| | | | E . | A | | |
| Y | | | 6 | d / | / | Y |
| | | 1 | P., | , 1 | | 1 |
| | 7 | . // | | | For 1 | |
| | $\overline{}$ | 1 5 | 8, | 5 | // | |
| | | 1111 | CK | M K | | 1. |
| | | 1//// | 6 | 9 11/ | 1/ | 14 |
| ITT | 3 | 11/4 3 | | 3.71 | 3/// | |
| 1 116 | | 17 15 | 17 | 3 | 5 | 1 |
| GB. | 2 | 0 20 | | ₩ 2 | 10 . 0 | Y |
| | | | | | | |
| | | | | Fetlock, 4 - Knee, 5 - Hock | | |
| | | NARR. | | PTION AND REMARKS 6. OTHER MARKS AND BRAND | | |
| 5 HEAD | | | 2 | V. OTHER MARKS AND BRAND | | |
| 25, HEAD | | | | | | |
| | | | 2 | 8. RIGHT FORELIMB | | |
| 25. HEAD | | | 2 | 8. RIGHT FORELIMB | | |
| 7. LEFT FORELIMB | | | | 8. RIGHT FORELIMB 0. RIGHT HINDLIMB | | |
| 7. LEFT FORELIMB | | | | | | |
| 7. LEFT FORELIMB | | | 3 | | | |
| 7. LEFT FORELIMB 9. LEFT HINDLIMB | | 32. DATE REC | FOR LABORATO | 0. RIGHT HINDLIMB | 34. TEST RESULTS | |
| | | | FOR LABORATO | ORY USE ONLY | | ☐ AGID ☐ ELISA |
| 7. LEFT FORELIMB 9. LEFT HINDLIMB | | 32. DATE REC | FOR LABORATO | ORY USE ONLY | | □ AGID □ ELISA |
| 7. LEFT FORELIMB 9. LEFT HINDLIMB | | 32. DATE REC | FOR LABORATE | ORY USE ONLY | ☐ Negative ☐ Positive | AGID ELISA |
| 7. LEFT FORELIMB 9. LEFT HINDLIMB | | 32. DATE REC | FOR LABORATE | ORY USE ONLY | ☐ Negative ☐ Positive | _ AGID _ ELISA |

VS FORM 10-11 (MAY 2000) (Replaces the VS 10-11 (4-90) and VS 10-11T (10-97), which may be used.)

Example breed registration paper

Layout varies greatly by breed/species but all will contain an animal description and identification section

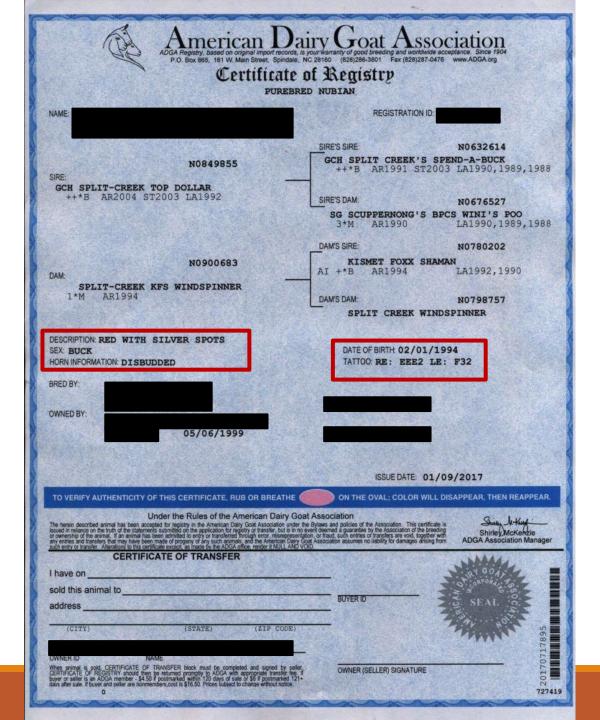


Image 9. Goat Registration 2



Animal Health Section 50 Harry S. Truman Parkway, Annapolis, Maryland 21401

Event

| Livestock Exhibitor's Self Certification | on of Animal Health |
|--|---|
| I, the undersigned, hereby verify the following: | |
| (Parent or guardian must sign for children under age 18) | |
| 1. I am the owner/authorized caretaker/transporter (circle as a | applicable) of the animal(s) identified on |
| the current, valid, "Certificate of Veterinary Inspection" (CVI) | document. |
| I understand that animals showing any signs of, or having recent | |
| disease are not permitted to enter the fair/show premises. These | e conditions include but are not limited to |
| the following: | |
| SKIN: Visible evidence of skin infections such as ring | gworm, warts, mange, lice, and club lamb |
| fungus. ☐ HEAD: Discharge from the eyes or nose or evidence or | of consumptify ninteres attemptic whimities |
| caseous lymphadenitis. | Si soremouin, pinkeye, airophic rinnuis, |
| ☐ RESPIRATORY: Infectious respiratory disease (pnet | unouia) |
| □ INTESTINAL: Diarrhea | |
| ☐ FEET: Contagious hoof infections such as footrot. Ex | hibition of lame animals is discouraged. |
| □ OTHER: Recent exposure to, or clinical signs of, any | contagious or infectious disease |
| conditions that would exclude lives | |
| 3. I have read and understand the above guideli 2. I und | lerstand that animals showing any signs of, or having recent exposure to, contagious or infectious |
| 7. I have visually examined the alimials I am bi | |
| 5. I agree not to present for exhibition animals d1Sea | se are not permitted to enter the fair/show premises. These conditions include but are not limited to |
| having any known recent (21 day) exposure | ollowing: |
| Date of inspection:Number inspectedSig | ě |
| Printed Name | SKIN: Visible evidence of skin infections such as <i>ringworm</i> , <i>warts</i> , <i>mange</i> , <i>lice</i> , <i>and club lam</i> |
| (Parent or guardian must sign for children under age 18) | fungus |
| Date of inspection:Number inspectedSig | fungus. |
| Printed Name | HEAD: Discharge from the eyes or nose or evidence of <i>soremouth</i> , <i>pinkeye</i> , <i>atrophic rhinitis</i> , |
| (Parent or guardian must sign for children under age 18 | |
| Date of inspection:Number inspectedSig | caseous lymphadenitis. |
| Printed Name | RESPIRATORY: Infectious respiratory disease (pneumonia) |
| (Parent or guardian must sign for children under age 18 | · · · · · · · · · · · · · · · · · · · |
| Date of inspection:Number inspectedSig | INTESTINAL: Diarrhea |
| Printed Name | FEET: Contagious hoof infections such as <i>footrot</i> . Exhibition of lame animals is discouraged. |
| (Parent or guardian must sign for children under age 18 | · · · · · · · · · · · · · · · · · · · |
| Date of inspection:Number inspectedSig | OTHER: Recent exposure to, or clinical signs of, any contagious or infectious disease |
| Printed Name | conditions that would exclude livestock from exhibition. |
| (Parent or guardian must sign for children under age 18 | conditions that would exclude livestock from exhibition. |
| Date of inspection:Number inspectedSignature | |
| | vent |
| (Parent or guardian must sign for children under age 18) | |

lice, and club lamb

(Parent or guardian must sign for children under age 18)

_Number inspected _

Date of inspection:



Animal Health Section 50 Harry S. Truman Parkway, Annapolis, Maryland 21401

Equine Exhibitor's Self Certification of Animal Health

I, the undersigned, hereby verify the following:

(Parent or guardian must sign for children under age 18)

| 2. | | nt exposure to, contagious or infectious | as applicable) of the equine identified on the ment. | |
|----|-----------|--|--|---|
| | disease a | g recent exposure to, contagious or infectious hese conditions include but are not limited to | | |
| | the follo | | | |
| | | SKIN: Visible evidence of skin infections (bacterial or | <i>fungal</i>) with particular emphasis on | rial or fungal) with particular emphasis on |
| | | ringworm. | , 3 , 1 | excessive in amount or opaque (yellow or |
| | | HEAD: Discharge from the eyes or nose which is exces | sive in amount or onaque (vellow or | sal discharge commonly seen after exercise. disease such as fever, coughing, labored |
| | | white in color) as opposed to the normal clear nasal disc | 1 1 3 | charge. Animals originating from premises se and animals with any known exposure to |
| | | RESPIRATORY: Signs of infectious respiratory disease | 2 | o show for a minimum of 21 days after |
| | | | , 5 | lude but not be limited to <i>Influenza</i> , |
| | | breathing, increased respiratory rate and nasal discharge | | tery and/or persistent in nature and more |
| | | where there is current infectious respiratory disease and | | ted to diet or nervousness. s are already excluded from showing by the |
| | | infectious respiratory disease shall be ineligible to show | • | any contagious or infectious disease |
| | | exposure. Infectious respiratory disease shall include by | ut not be limited to <i>Influenza</i> , | ition. |
| | | Rhinopneumonitis, and Strangles. | | hibit. |
| | | INTESTINAL: Evidence of diarrhea which is watery ar | nd/or persistent in nature and more | ly signs of contagious or infectious disease, or |
| | | profuse than a looser stool which could be attributed to | diet or nervousness. | ious or infectious disease. |
| | | FEET: Horses exhibiting any type of unsoundness are a | lready excluded from showing by the | Event |
| | | rules governing horse for shows. | , | |
| | | OTHER: Recent exposure to, or clinical signs of, any co | ontagious or infectious disease | Event |
| | | | | |
| | | conditions that would exclude equine from exhibition. | Printed Name | Event |
| | | | (Parent or guardian must sign for children under age 18) | |
| | | | Date of inspection:Number inspectedSignature Printed Name | Event |
| | | | (Parent or guardian must sign for children under age 18) | |



Maryland Department of Agriculture www.mda.state.md.us

Animal Health Section 50 Harry S. Truman Parkway, Annapolis, Maryland 21401

| # | Band # | Series of Band # | Age | Sex | Breed |
|----|--------|------------------|-----|-----|-------|
| 1 | | | | | |
| 2 | | | | | |
| 3 | | | | | |
| 4 | | | | | |
| 5 | | | | | |
| 6 | | | | | |
| 7 | | | | | |
| 8 | | | | | |
| 9 | | | | | |
| 10 | | | | | |

| # | Band # | Series of Band # | Age | Sex | Breed |
|----|--------|------------------|-----|-----|-------|
| 1 | | | | | |
| 2 | | | | | |
| 3 | | | | | |
| 4 | | | | | |
| 5 | | | | | |
| 6 | | | | | |
| 7 | | | | | |
| 8 | | | | | |
| 9 | | | | | |
| 10 | | | | | |

| Date of inspection: | Number inspected | Signature | | |
|---------------------|-------------------------------|--------------|-------|--|
| rinted Name | | | Event | |
| (Parent or guar | dian must sign for children u | nder age 18) | | |

Maryland Department of Agriculture

www.mda.state.md.us

Animal Health Section 50 Harry S. Truman Parkway, Annapolis, Maryland 21401

Rabbit Exhibitor's Self Certification of Animal Health

2. I understand that rabbits showing any signs of, or having recent exposure to (within 21 days), contagious

| # | Tattoo | Registry Name or # | Date of Birth | Sex | Breed |
|----|--------|--------------------|---------------|-----|-------|
| 1 | | | | | |
| 2 | | | | | |
| 3 | | | | | |
| 4 | | | | | |
| 5 | | | | | |
| 6 | | | | | |
| 7 | | | | | |
| 8 | | | | | |
| 9 | | | | | |
| 10 | | | | | |

conditions that would exclude rabbits from exhibition. Viral Hemorrhagic Disease (VHD)

| 5 | | | |
|----|--|--|--|
| 6 | | | |
| 7 | | | |
| 8 | | | |
| 9 | | | |
| 10 | | | |
| | | | |

| Printed Name | |
|--------------------|--|
| Printed Name Event | |

(Parent or guardian must sign for children under age 18)

Signs of Contagious & Infectious Diseases

Signs of disease:

- Well-demarcated hair loss
- Growths/lumps/bumps
- Thick nasal discharge (not clear)
- Eye squinting, discharge, cloudiness
- Coughing, difficulty breathing
- Limping, not bearing weight
- Manure around tail, perineum, back legs
- Droopy ears, lethargic



SKIN



Image 10. Bovine warts





Image 11. Bovine Ringworm



Image 14. Sheep Ringworm



Image 12. Poultry Lice



Image 15. Rabbit Ear Mites

HEAD



Image 16. Goat Caseous Lymphadenitis



Image 17. Goat Pinkeye









Image 21. Rooster Fowl Pox

RESPIRATORY



Image 23. Chicken Respiratory



Image 24. Bovine Respiratory



Image 26. Swine Respiratory



Image 25. Sheep Respiratory

INTESTINAL






Image 28. Goat Diarrhea



Image 30. Equi<mark>n</mark>e Diarrhea



Image 29. Swine Diarrhea

FEET



Image 31. Foot rot 1



Image 32. Foot rot 2

Check-in Procedure



| Maryland Departme | ent of Agriculture | www.mda.state.md.us | | |
|-----------------------|-----------------------------|---------------------|--|--|
| Animal Health Section | 50 Harry S. Truman Parkway, | Annapolis, MD 21401 | | |

| Species: | Total Number Checked-in: | | | | | |
|-------------------------------------|--------------------------|--|--|--|--|--|
| Cattle | | | | | | |
| Swine | | | | | | |
| Fair/Show name and location: | | | | | | |
| Person(s) responsible for check-in: | | | | | | |
| | | | | | | |

- b. Sheep and goats can have USDA-approved scrapie tags OR registration papers with tattoos or microchips OR RFID tags.
- c. Alpacas/llamas must have a metal ear tag or microchip.

| Person(s) responsible for check-in: | | | | | |
|-------------------------------------|-------|--|--|--|--|
| | | | | | |
| Signature: | Date: | | | | |



Maryland Department of Agriculture www.mda.state.md.us Animal Health Section 50 Harry S. Truman Parkway, Annapolis, MD 21401

Date:

| ☐ 3. All out-of-state exhibitors have a Certificate of Veterinary Inspection (CVI) for all of | L |
|--|----------|
| Total number of equine checked in: | |
| Were any animals or exhibitors rejected? | |
| Fair/Show name and location: | _ |
| Person(s) responsible for check-in: | _ |
| | _ |
| Signature: Date: | _ |
| | Т |
| species are present at the fair/show. Fair/Show name and location: | ! |
| Person(s) responsible for check-in: | |



Signature:

| Ma | rylai | nd D | epar | tment of A | gricult | ure | 11 |
|----|-------|-------|------|------------|---------|-----|----|
| | 7 | 1.7 0 | | 50.77 | o .m | - · | |

www.mda.state.md.us

Animal Health Section 50 Harry S. Truman Parkway, Annapolis, MD 21401

_____ Date:____

| | Species: | Total Number Checked-in: | | | | |
|-------------------------------------|--|--------------------------|--|--|--|--|
| | Rabbits | | | | | |
| | Poultry | | | | | |
| Please co | ny animals or exhibitors rejected? Yes | | | | | |
| Person(s) responsible for check-in: | | | | | | |
| | | | | | | |
| Signatu | re: | Date: | | | | |
| | | | | | | |

Suggestions

- Check at gate/as animals are unloading
 - Look for signs of disease, check tags and paperwork
 - Any issues → stay on trailer and go home
- Check at weigh in
 - Animals are already comingled at this point so this not ideal but it is easier to examine animals fully
- •Have a designated area for quarantining animals (shaded, away from all other animals)
 - To hold animals until someone else can look at them or until they can get transportation off of fairgrounds

Animal/Exhibitor Rejection

- 6. **ANIMAL REJECTION POLICY.** Animals may be rejected from an exhibition, either denied entry or removed from the exhibition, as described below:
 - a. <u>FAILURE TO PROVIDE COMPLETED DOCUMENTATION IS GROUNDS FOR REJECTION.</u>
 - b. <u>FOR A SKIN LESION SUSPICIOUS OF RINGWORM TO BE CONSIDERED NO LONGER</u> <u>CONTAGIOUS TO OTHER ANIMALS OR PEOPLE, NEW WOOL OR HAIR MUST</u> <u>COMPLETELY COVER THAT LESION.</u>
 - c. Livestock with clinical signs of infectious or contagious diseases or external parasites are not permitted entry or allowed to remain at the exhibition. Clinical signs include but are not limited to: active lesions of ringworm with resulting loss of hair, sore mouth, sore nose, caseous lymphadenitis, mange, or multiple warts easily visible without close examination.
 - d. Suspicion of communicable disease is adequate grounds for rejection. Confirmed diagnosis is not required, since timely removal of suspicious animals is required by law to protect the remaining animals.
 - e. Exposed animals may be rejected: If it is believed that there is a potentially serious communicable disease present, all animals originating with the suspect animal may be rejected. Vesicular diseases are of particular concern.
 - f. All decisions are final.
 - g. All parties involved will be notified of all rejections, including exhibit sponsors and supervisors.
 - h. Animal rejections can be made by MDA Animal Health veterinarians or field inspectors, private veterinarians contracted by the show, Maryland Extension employees, or individuals designated by the fair or show as a 'responsible person.'

Tips for rejections

- If you see something that you SUSPECT could be a contagious/infectious disease, consult with your other fair inspection committee members, MDA AH, a veterinarian contracted by the fair, or whoever else is responsible for decision-making
- MDA AH will provide a contact list for inspectors and veterinarians. Please contact us immediately for assistance. We can even look at photos/videas to
- Record the name and contact information of exhibitor, animal ID and brief description of the problem
- If possible, send the animal home immediately. If not, put the animal in a designated quarantine zone away from other animals and people until a final decision is made and it can be taken home.
- Have a copy of the fair and show regulations on hand to show the rejection policy if needed.

Other MDA Documents



Maryland Department of Agriculture animalhealth.mda@maryland.gov

Animal Health Section 50 Harry S. Truman Parkway, Annapolis, Maryland 21401

MARYLAND FAIR & SHOW AFTER ACTION REPORT

| EVENT NAME: | |
|----------------------------------|-----------------------|
| DATE(S) OF EVENT: | |
| ANIMALS INSPECTED BY: | |
| ANIMALS/EXHIBITORS REJECTED: | REASON FOR REJECTION: |
| | |
| | |
| | |
| | |
| | |
| | |
| ADDITIONAL FINDINGS OR CONCERNS: | |
| | |
| | |
| | |
| SIGNED: | |
| | EVENT INSPECTOR DATE: |

MDA AH's Role

- Enforce regulations
- Assist with decision-making
- Serve as a resource

Image Sources

```
Image 1. Sheep Registration Form (https://suffolks.org/wp/wp-content/uploads/2022/08/registration Page 1-768x593.png)
Image 2. Sheep Tattoo (https://www.premier1supplies.com/a/how-to-apply-livestock-tattoos)
Image 3. Goat Tattoo (https://bpb-us-e1.wpmucdn.com/blogs.cornell.edu/dist/5/6103/files/2020/02/flock-herd-health-mgmt.pdf)
Image 4. Goat Registration Form (https://adga.org/instructions-for-registering-a-dairy-goat/)
Image 5. Metal Ear Tag (https://www.aphis.usda.gov/traceability/downloads/ADT_device_nues.pdf)
Image 6. Rabbit Tattoo (https://ohioline.osu.edu/factsheet/4h-35)
Image 7. Coggins Example 1 (https://www.nps.gov/yell/planyourvisit/coggins-test-info.htm)
Image 8. Coggins Example 2 (https://extension.psu.edu/what-is-a-coggins-test)
Image 9. Goat Registration 2 (https://goddardfarm.com/)
Image 10. Bovine Warts (https://www.nadis.org.uk/disease-a-z/cattle/lymphatic-and-other-tumours-in-cattle/#Warts)
Image 11. Bovine Ringworm (https://www.msd-animal-health.ie/species/cattle/ringworm)
Image 12. Poultry Lice (https://www.rangioravetcentre.co.nz/fah-poultry-lice)
Image 13. Swine Mites (https://showpig.com/forums/viewtopic.php?t=44715)
Image 14. Sheep Ringworm (https://peritumagri.com/stride/mod/page/view.php?id=9982) Image 15. Rabbit Ear Mites (https://web.as.miami.edu/hare/furloss.html)
Image 16. Goat Caseous Lymphadenitis (https://salecreek.vet/three-diseases-all-goats-owners-should-be-aware-of-test-for-and-work-to-prevent)
Image 17. Goat Pinkeye (https://www.sciencedirect.com/topics/immunology-and-microbiology/mycoplasma-conjunctivae)
Image 18. Equine Strangles (https://www.veterinary-practice.com/article/strangles)
Image 19. Sheep Soremouth (https://www.merckvetmanual.com/integumentary-system/pox-diseases/contagious-ecthyma-in-sheep-and-goats)
Image 20. Equine Nasal Discharge (https://thehorse.com/159833/the-latest-on-strangles-in-horses/)
Image 21. Rooster Fowl Pox (https://www.merckvetmanual.com/poultry/fowlpox/fowlpox-in-chickens-and-turkeys) Image 22. Chicken Mycoplasma (https://www.thepoultrysite.com/publications/diseases-of-poultry/183/mycoplasma)
Image 23. Chicken Respiratory (https://za.virbac.com/home/every-health-care/pagecontent/every-advices/respiratory-diseases.html)
Image 24. Bovine Respiratory (https://www.merckvetmanual.com/multimedia/image/bovine-respiratory-disease-clinical-signs)
Image 25. Sheep Respiratory (https://www.flockandherd.net.au/sheep/reader/respiratory-tract-diseases-spain.html)
Image 26. Swine Respiratory (https://www.nadis.org.uk/disease-a-z/pigs/respiratory-disease-in-growing-pigs-module/part-1-acute-respiratory-
disease/)
Image 27. Sheep Diarrhea (https://www.nadis.org.uk/disease-a-z/sheep/gastrointestinal-nematode-infestations-in-sheep/)
Image 28. Goat Diarrhea (https://www.sheepandgoat.com/scours)
Image 29. Swine Diarrhea (https://porkgateway.org/resource/bloody-scours-swine-dysentery-recognition-awareness-diagnosis/)
Image 30. Equine Diarrhea (https://www.researchgate.net/figure/Diarrhoea-in-a-foal-infected-with-equine-group-A-rotavirus-photographs-taken-
by-Dr fig2 350082985)
Image 31. Foot rot 1 (https://www.aces.edu/blog/topics/animals-urban/managing-foot-rot-and-scald-in-goats-and-sheep/) Image 32 Foot rot 2 (https://www.extension.purdue.edu/extmedia/As/As-596-footrot.pdf)
```

Additional Training Resources

https://prepare2respondprogram.org/local/about_yqca.php

Contact Us

- MDA AH Headquarters
 - 410-841-5810
 - Animalhealth.mda@maryland.gov
- Frederick Animal Health Lab
 - 301-600-6111
 - AHFrederick.mda@maryland.gov
- Salisbury Animal Health Lab
 - 410-543-6610
 - AHSalisbury.mda@maryland.gov

- •Dr. Leanna Koval Field Veterinarian
 - 667-270-2650
 - Leanna.koval@maryland.gov
- Dr. Marla Stevens Field Veterinarian
 - 443-829-9899
 - Marla.stevens@maryland.gov



Thank you! Questions?